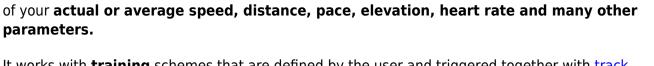
## Audio coach

(ex "training manager")



Audio coach comments your performance during a workout or a trip with voice notifications -

It works with **training** schemes that are defined by the user and triggered together with track recording. If you have a Locus Pro version, you can define training schemes for any type of your sports activity.

## How to set up a new training

go to Settings > Track recording > Audio coach

**Fix Me!** IN RECONSTRUCTION **Fix Me!** 

Limited use in Locus Map Free - only one training possible

• tap 💆 and insert **name** of <u>the training scheme</u>. Change the **icon** if necessary.

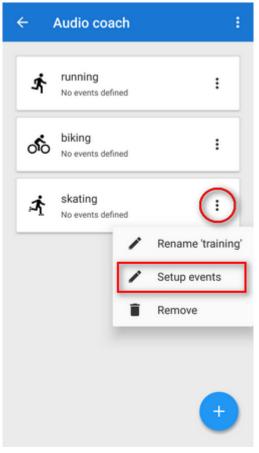
4

ICON & NAME

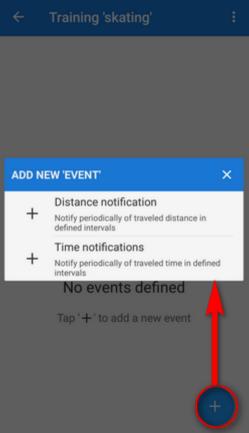
	running	7 30	
		CANCEL ADD	
• your training appears in the <b>t</b>	r <b>aining list</b> . Tap its	menu and se	elect <b>Setup events</b>

Add new 'training'

Last update: 2017/03/10 manual:user\_guide:tracks:recording:trainingmanager https://docs.locusmap.eu/doku.php?id=manual:user\_guide:tracks:recording:trainingmanager&rev=1489146422 11:47

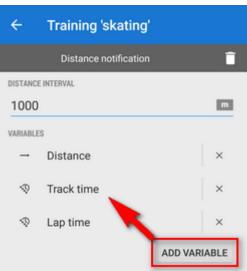


• tap <sup>+</sup> again and select **distance** or **time** notification



• define the distance or time interval and add variables - distance, track time, average speed and heart rate (if proper sensor is connected). You can combine both intervals -

3/5



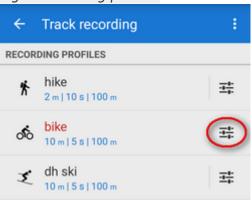
 go back to the training manager and tap the scheme you want to activate - it highlights <html><font color="red">red</font></html>

÷	Audio coach	:
Ŕ	running No events defined	:
්ං	biking No events defined	:
疗	skating 1.0 km	:

## Automatic training start

It is possible to join a particular training scheme to a particular recording profile and start both at once.

• go to Settings > Track recording > Recording profiles



Last updat 2017/ 11:47 rainingmanager&rev=1489146422

te: /03/10 manual:user_guide:tracks:recording:trainingmana /	ager https://docs.locusmap.eu/doku.php?id=manual:user_guide:tracks:recording	;:ti
<ul> <li>select recording profile &gt; pro</li> </ul>	file settings menu 🚅 > Training auto-start	
	← Recording profile :	
	Color style of recorded track (Simple color) Select color style of currently recorded track	
	Track color and transparency Color of actually recorded track	
	Track width (9) Width of recorded track in units selected below	
	Track width units (Pixels) Select pixels as relative value or metres for absolute width	
	ADVANCED SETTINGS	
	Training auto-start Select training scheme to start/stop simultaneously with this profile	
	Automatic export Export recorded tracks to files or web services automatically	
	Hardware devices Define which devices to start with current track record profile	
	Live tracking auto-start Select live tracking session to start automatically with current track recording profile	
• select training scheme from t	he box	
	← Recording profile :	
	Color style of recorded track (Simple color) Select color style of currently recorded track	
	Track color and transparency Color of actually recorded track	
	TRAINING AUTO-START X	

Disabled × ħ. running Ś biking ħ nordic walking

• your selected training scheme name and icon appears in the settings and the auto-start is set

ADVANCED SETTINGS

Training auto-start (& biking) Scheet training scheme to start/stop simultaneously with this profile

## Sound settings

Training manager uses default TTS (text-to-speech) engine of your device. If you need to change language or TTS engine, you can set it up directly from the training manager topbar menu 🔹 :

	Audio	coach	
	ТЕХТ-ТО	O-SPEECH SETTINGS	×
TTS ENG	INE		
	ENGINE	Pico TTS	•
l	ANGUAGE	English (United St	•
LOCUS			
	ANGUAGE	English (United States)	
		Ready to use	
TEST PH	IRASE		
Do you like Locus?			
		TEST TEXT-TO-SPI	EECH
		(	

More about text-to-speech settings in Locus >>

Is this article useful for you? Please rate it: {(rater>id=1|name=faq\_trainingmanager|type=rate|headline=off)}



