2025/06/15 21:55 1/5 Audio coach

Audio coach

(ex "training manager")



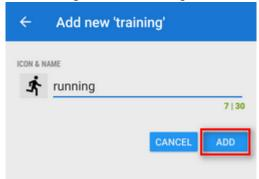
Limited use in Locus Map Free - only one training possible

Audio coach comments your performance during a workout or a trip with voice notifications - of your actual or average speed, distance, pace, elevation, heart rate and many other parameters.

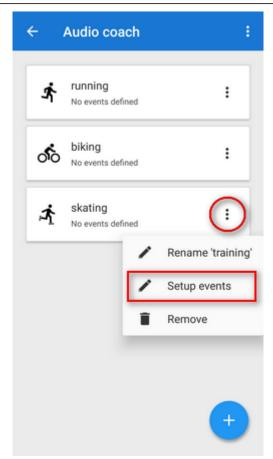
It works with **training** schemes that are defined by the user and triggered together with track recording. If you have a Locus Pro version, you can define training schemes for any type of your sports activity.

How to set up a new training

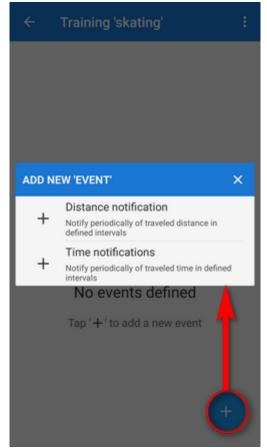
- go to Settings > Track recording > Audio coach
- tap and insert **name** of the training scheme. Change the **icon** if necessary.



• your training appears in the **training list**. Tap its menu and select **Setup events**



• tap again and select distance or time notification

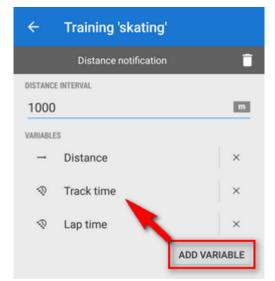


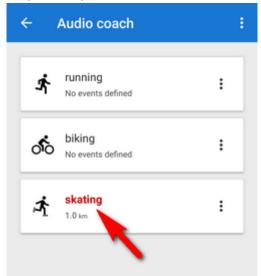
• define the distance or time interval and add variables - distance, track time, average speed and heart rate (if proper sensor is connected). You can combine both intervals -

https://docs.locusmap.eu/ Printed on 2025/06/15 21:55

2025/06/15 21:55 3/5 Audio coach

distance and time and assign different variables to them and tailor the training scheme to your personal needs.

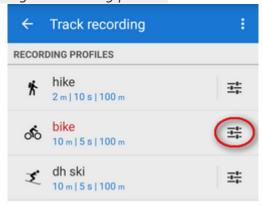





Automatic training start

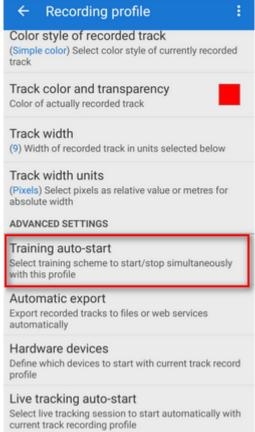
It is possible to join a particular training scheme to a particular recording profile and start both at once.

go to Settings > Track recording > Recording profiles

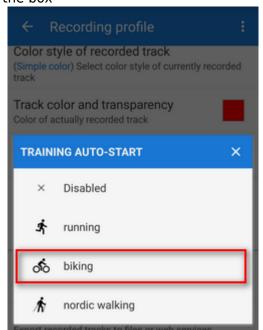


• select recording profile > profile settings menu > Training auto-start

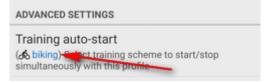




select training scheme from the box



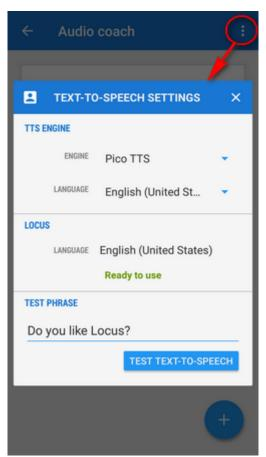
your selected training scheme name and icon appears in the settings and the auto-start is set



https://docs.locusmap.eu/ Printed on 2025/06/15 21:55 2025/06/15 21:55 5/5 Audio coach

Sound settings

Training manager uses default TTS (text-to-speech) engine of your device. If you need to change language or TTS engine, you can set it up directly from the training manager topbar menu :



More about text-to-speech settings in Locus >>

Is this article useful for you? Please rate it: {(rater>id=1|name=faq trainingmanager|type=rate|headline=off)}

From:
https://docs.locusmap.eu/ - Locus Map Classic - knowledge base

Permanent link:
https://docs.locusmap.eu/doku.php?id=manual:user_guide:tracks:recording:trainingmanager&rev=1489067374

Last update: 2017/03/09 13:49