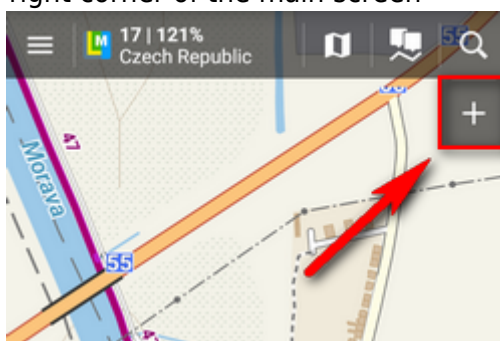




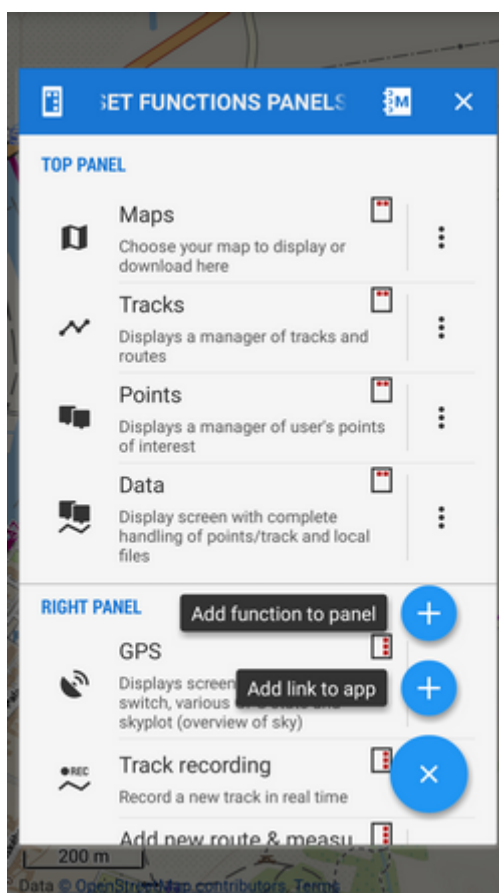
# Function Panels Setting

The top and right panels on the main screen contain buttons quickly switching your favourite functions on. It is possible to customize their position, number and features they turn on. There are several ways how to do this:




- tap the “+” button in the top right corner of the main screen



- go to *Menu > Settings > Maps > Panels&Buttons*
- long-tap any of the buttons in the top or right panel and select **Modify panel**



Each way a settings window opens:

- **list of selected buttons in top and right panels** - the sign in the upper right corner of all items indicates position in  top or  right panel. Their **position can be changed by dragging their icons**. You can move the buttons freely between upper and right panels but maximum number in the upper panel is 5. To change a button function or remove selected button go to the button action menu.
-  **Add new item**
  - *Add function to panel* - adds a new button with selected function to the function panel
  - *Add link to app* - adds a shortcut to any application installed on your device for quick launch (e.g. various [cooperating apps](#))
  - *Max amount of buttons in top panel* - sets the number of buttons in the top panel<html><br><br></html>

Both top and right panels can be slipped in on various conditions. Set this also in **Map - control&panels**:

## Top Panel Hiding

Hides the top panel when inactive. Double tapping on the map displays it back provided the *Map Control Mode* is set to *Locus Map* mode. Three-finger tap to display it if you use the *Google Maps* mode.

## Functions Panel Visibility

Sets the right functions panel display options:

- *Always hidden* - the panel is deactivated and all functions are accessible via Main Menu only.
- *Hide if inactive* - after a set period of inactivity the panel slips in
- *Never hide* - the panel is always visible and ready to use

There are many other options of setting the function panels hiding, see [Map - control&panels >>](#)

From:  
<https://docs.locusmap.eu/> - Locus Map Classic - knowledge base

Permanent link:  
[https://docs.locusmap.eu/doku.php?id=manual:user\\_guide:functions:panel&rev=1469794715](https://docs.locusmap.eu/doku.php?id=manual:user_guide:functions:panel&rev=1469794715)

Last update: **2016/07/29 14:18**

